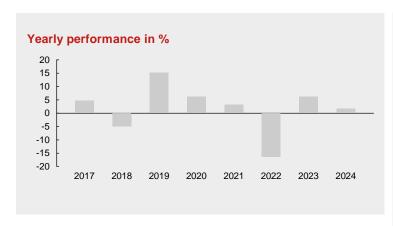


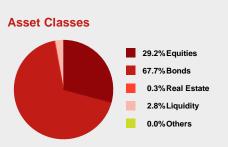
# **ACTIVE – SELECTION BALANCED EUR**

Investment plans Liechtenstein, Plan No. 354 Monthly Report, 01.04.2024

### **Investment Goal**

This globally oriented investment plan invests according to the principle "Best in Class". Strict qualitative and quantitative selection criteria, active fund picking and continuous performance control are its essential characteristics. The plan consists of 10 asset classes and 11 funds with a total of over 400 individual titles. Due to the enclosure of various interesting asset classes like emerging market equities and bonds, commodities and Japanese equities, this plan is a top investment vehicle for investors who aim to spread risks broadly and benefit from the best funds of each asset class.





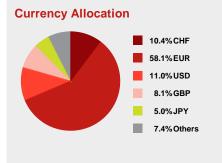
## **Investment Plan informations**

| Plan number   | 354              |  |  |  |
|---|------------------|--|--|--|
| Inception   | 01.05.2008       |  |  |  |
| Strategy  | BALANCED         |  |  |  |
| Currency  | EUR              |  |  |  |
| Average management fee  | 1.12%            |  |  |  |
| Issuing commission*   | 2.25%            |  |  |  |
| Average Total Expense Ratio (TER)   | 1.32%            |  |  |  |
| Customer service  | +41 58 472 44 44 |  |  |  |
| Homepage  | www.fortuna.li   |  |  |  |
| ${}^\star \! \text{No}$ deduction for Flex provident insurance, Scala provident insurance and Performa provident insurance. |                  |  |  |  |

| Country Allocation |                       |
|--------------------|-----------------------|
|                    | 5.6% Switzerland      |
|                    | 57.8% EU              |
|                    | 6.4%USA               |
|                    | 6.8% Great Britain    |
|                    | 5.0% Japan            |
|                    | 18.4% Other Countries |
|                    |                       |
|                    |                       |

## **Performance to 01.04.2024**

| Year to Date (YTD)           | 1.6%  | 1 year            | 5.3%       |
|------------------------------|-------|-------------------|------------|
| 3 years                      | -7.8% | Ø 3 years         | -2.7% p.a. |
| 5 years                      | 6.2%  | Ø 5 years         | 1.2% p.a.  |
| 7 years                      | 10.3% | Ø 7 years         | 1.4% p.a.  |
| Since inception (01.05.2008) | 83.8% | Ø since inception | 3.9% p.a.  |





### Composition

| Name of fund   | Unit | WKN    | ISIN         | Currency | Volume<br>(Mn CHF) |
|--|------|--------|--------------|----------|--------------------|
| Generali IS Euro Bonds DX                                | 40%  | 621774 | LU0145476817 | EUR      | 2'395.6            |
| Franklin European Total Return Fund  – A (acc) EUR       | 10%  |        | LU0170473374 | EUR      | 1'958.0            |
| BNY Mellon Emerging Markets<br>Corporate Debt USD A acc  | 10%  | A12EMY | IE00BBMT6W55 | USD      | 257.0              |
| JPM Emerging Markets Dividend A (acc) - USD              | 5%   |        | LU0862449427 | USD      | 652.1              |
| M&G (Lux) Eurpean Strategic Value Fund EUR Class A - Acc | 5%   |        | LU1670707527 | EUR      | 1'814.8            |
| DWS Invest ESG European Small/Mid Cap LC                 | 5%   |        | LU1863262298 | EUR      | 22.6               |
| Schroder ISF Global Energy A Acc<br>EUR                  | 5%   |        | LU0374901568 | EUR      | 453.7              |
| Invesco Sterling Bond Fund Z GBP acc                     | 5%   |        | LU1775981860 | GBP      | 880.0              |
| Pictet - Japanese Equity Selection P JPY                 | 5%   |        | LU0176900511 | JPY      | 968.7              |
| Pictet (CH)-Swiss Equities-P                             | 5%   |        | CH0002783923 | CHF      | 571.5              |
| CS (CH) Global Corporate CHF Bond Fund BH                | 5%   |        | CH0393641706 | CHF      | 682.7              |

This is a marketing document. The details provided here are purely for information purposes and constitute neither investment advice or an offer, nor a recommendation to purchase or sell financial products or conclude other legal transactions. Past performance is not a reliable indication of future results. The information compiled in this document is based on trustworthy data from reliable sources, however we take no responsibility for the accuracy and completeness of the information mentioned in the document. Fortuna Life Insurance Limited Vaduz cannot guarantee, explicitly nor implicitly, that the published information and opinions are accurate, complete and up to date. Only the sales prospectuses for the individual funds and the General Policy Conditions are binding.